

How to Measure Chair Cover - Design 14

Measurement Instruction

- ✓ Give exact measurement from edge to edge.
- ✓ We add 2.5 to 5 cm leeway on the given width/depth for easy pull-in and pull-out.
- ✓ The height dimensions will remain same as provided by you.



Measurement (cm)

1. Height

2. Width

3. Depth

4. Front Height

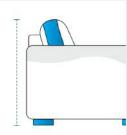
t

5. Cushion Depth



1. Height:

Height of the Chair



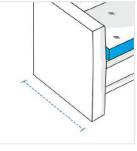


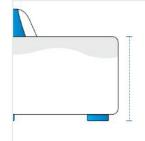
2. Width:

Width of the Chair

3. Depth:

Depth of the Chair





4. Front Height:

Front Height - Ground to Arm (Or ground to seat if no arm)

5. Cushion Depth:

Cushion Depth - From Front leg to back rest - (refer image)



We encourage you to upload the image of the article you need the cover for - this helps our team ensure covers are designed keeping your requirements in mind.