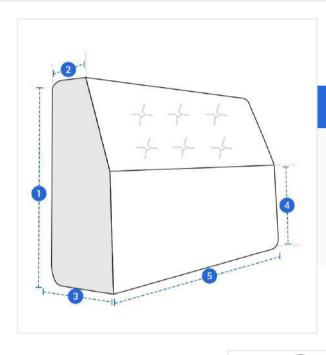


How to Measure Clipped Bolster Cushion Cover

Measurement Instruction

- Give exact measurement from edge to edge.
- ✓ We add 0 to -2.5 cm size variance on the given width/depth for perfect fit.
- ✓ The height dimensions will remain same as provided by you.



Measurement (cm)

- 1. Back Height
- 2. Top Width

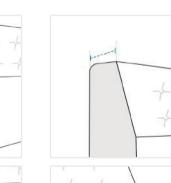
- 3. Bottom Width
- 4. Front Height

5. Length



1. Back Height:

Back Height of the Clipped Bolster Cushion

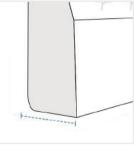


2. Top Width:

Top Width of the Clipped **Bolster Cushion**

3. Bottom Width:

Bottom Width of the Clipped Bolster Cushion

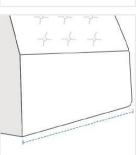


4. Front Height:

Front Height of the Clipped **Bolster Cushion**

5. Length:

Length of the Clipped Bolster Cushion



We encourage you to upload the image of the article you need the cover for - this helps our team ensure covers are designed keeping your requirements in mind.