

# How to Measure Custom Adirondack Chair Covers - Design 4

#### **Measurement Instruction**

- Give exact measurement from edge to edge.
- ✓ The height dimensions will remain same as provided by you.
- ✓ We add 2.5 to 5 cm leeway on the given width/depth for easy pull-in and pull-out.



### **Measurement (cm)**

- 1. Back Height
- 2. Depth

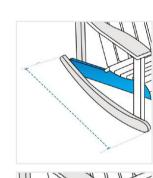
3. Front Width

5. Height#1

- 4. Front Height
- 6. Back Width
- 7. Width#2

#### 1. Back Height:

Back Height of the Custom Adirondack Chair

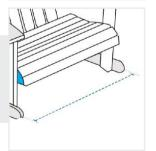


#### 2. Depth:

Depth of the Custom Adirondack Chair

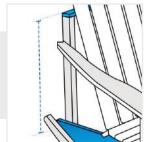


Front Width of the Custom Adirondack Chair



#### 4. Front Height:

Front Height of the Custom Adirondack Chair





#### 6. Back Width:

Back Width of the Custom Adirondack Chair

## 5.Height#1:

Height (Side#1)



**7. Width#2:** Width (side#2)

