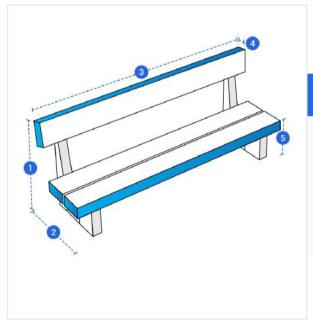


How to Measure Custom Bench Covers - Design 2

Measurement Instruction

- Give exact measurement from edge to edge.
- ✓ We add 2.5 to 5 cm leeway on the given width/depth for easy pull-in and pull-out.
- ✓ The height dimensions will remain same as provided by you.



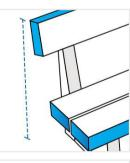
Measurement (cm)

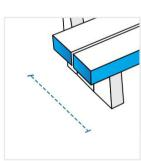
- 1. Back Height
- 2. Depth

- 3. Width
- 4. Depth#1
- aht
- 5. Front Height

1. Back Height:

Back Height of the Custom Bench



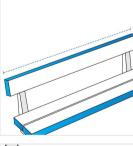


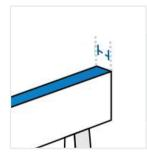


Depth of the Custom Bench

3. Width:

Width of the Custom Bench

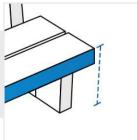




4. Depth#1:
Depth (Side #1)

5. Front Height:

Front Height of the Custom Bench



We encourage you to upload the image of the article you need the cover for - this helps our team ensure covers are designed keeping your requirements in mind.