✓ We add 2.5 to 5 cm leeway on the given width/depth for easy pull-in and pull-out.

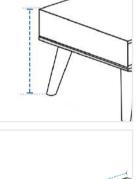


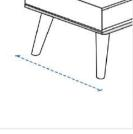
How to Measure Custom Bench Covers - Design 8

Measurement Instruction

- Give exact measurement from edge to edge.
- The height dimensions will remain same as provided by you.
 - Measurement (cm) 2. Bottom 1. Height Depth 4. Bottom 3. Top Width Width 5. Top Depth 2. Bottom Depth:

1. Height: Height of the Custom Bench

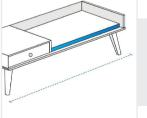




Bottom Depth of the Custom Bench

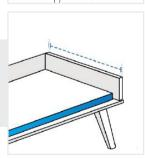
3. Top Width: Top Width of the Custom Bench





4. Bottom Width: Bottom Width of the Custom Bench

5. Top Depth: Top Depth of the Custom Bench



We encourage you to upload the image of the article you need the cover for - this helps our team ensure covers are designed keeping your requirements in mind.