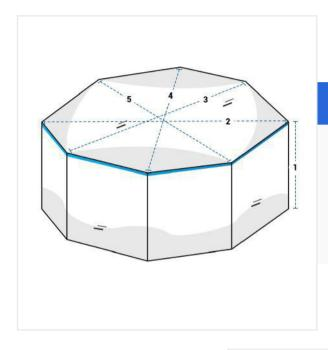


How to Measure Custom Covers - Design 17

Measurement Instruction

- Give exact measurement from edge to edge.
- ✓ "We add upto 5 cm leeway on the given width/depth for easy pull-in and pull-out."
- ✓ The height dimensions will remain same as provided by you.



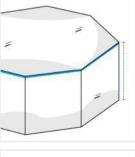
Measurement (cm)

- 1. Height
- 2. Diagonal
- Length #1

- 3. Diagonal Length #2
- 4. Diagonal Length #3
- 5. Diagonal Length #4

1. Height:

Height of the Product

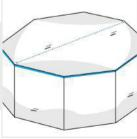




2. Diagonal Length #1: Diagonal Length (Side 1)

3. Diagonal Length #2:

Diagonal Length (Side 2)





4. Diagonal Length #3: Diagonal Length (Side 3)

5. Diagonal Length #4:

Diagonal Length (Side 4)



We encourage you to upload the image of the article you need the cover for - this helps our team ensure covers are designed keeping your requirements in mind.