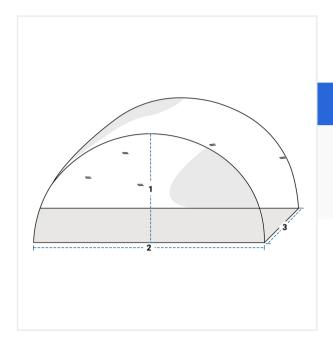


# **How to Measure Custom Covers - Design 20**

### **Measurement Instruction**

- Give exact measurement from edge to edge.
- ✓ We add 1.3 to 3.8 cm leeway on the given width/depth for easy pull-in and pull-out.
- ✓ The height dimensions will remain same as provided by you.



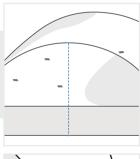
## **Measurement (cm)**

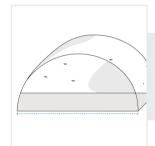
- 1. Height
- 2. Width

3. Depth

#### 1. Height:

Height of the Custom Cover



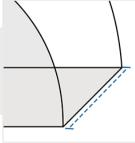


#### 2. Width:

Width of the Custom Cover

#### 3. Depth:

Depth of the Custom Cover



We encourage you to upload the image of the article you need the cover for - this helps our team ensure covers are designed keeping your requirements in mind.