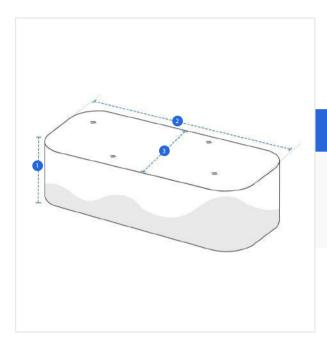


How to Measure Custom Covers - Design 2

Measurement Instruction

- Give exact measurement from edge to edge.
- ✓ "We add upto 5 cm leeway on the given width/depth for easy pull-in and pull-out."
- ✓ The height dimensions will remain same as provided by you.



Measurement (cm)

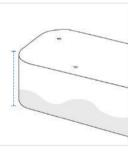
- 1. Height

- 2. Width

3. Depth

1. Height:

Height of the Product

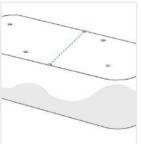


2. Width:

Width of the Product

3. Depth:

Depth of the Product



We encourage you to upload the image of the article you need the cover for - this helps our team ensure covers are designed keeping your requirements in mind.