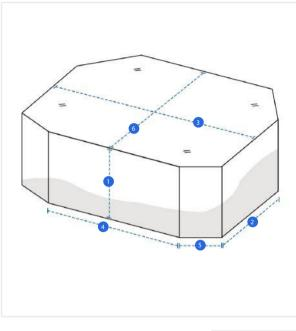


# **How to Measure Custom Covers - Design 6**

## **Measurement Instruction**

- Give exact measurement from edge to edge.
- ✓ The height dimensions will remain same as provided by you.
- ✓ "We add upto 5 cm leeway on the given width/depth for easy pull-in and pull-out."



# Measurement (cm)

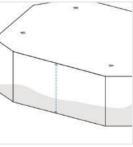
- 1. Height
- 2. Depth #1

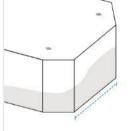
- 3. Width #1
- 4. Width #2

- 5. Corner Depth
- 6. Depth #2

#### 1. Height:

Height of the Product



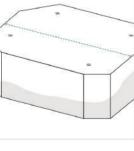




Depth #1 of the Product

#### 3. Width #1:

Width #1 of the Product

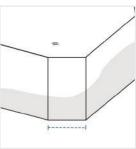






### 5. Corner Depth:

Corner Depth of the Product





6. Depth #2:

Depth #2 of the Product

We encourage you to upload the image of the article you need the cover for - this helps our team ensure covers are designed keeping your requirements in mind.