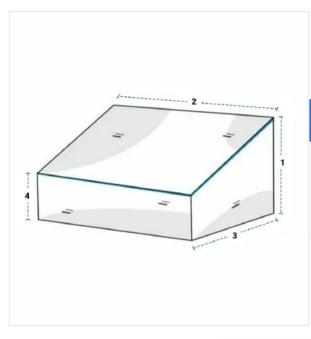


## **How to Measure Custom Covers - Design 8**

## **Measurement Instruction**

- Give exact measurement from edge to edge.
- ✓ "We add upto 5 cm leeway on the given width/depth for easy pull-in and pull-out."
- ✓ The height dimensions will remain same as provided by you.



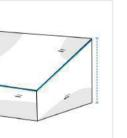
## Measurement (cm)

- 1. Height
- 2. Width

- 3. Depth
- 4. Front Height

1. Height:

Height of the Product





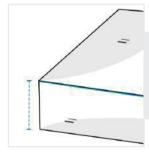


Width of the Product

3. Depth:

Depth of the Product





4. Front Height:

Front Height of the Product

We encourage you to upload the image of the article you need the cover for - this helps our team ensure covers are designed keeping your requirements in mind.