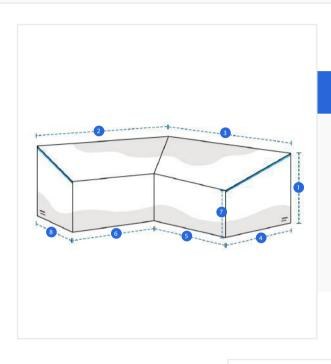


# **How to Measure Custom Covers - Design 9**

## **Measurement Instruction**

- Give exact measurement from edge to edge.
- ✓ The height dimensions will remain same as provided by you.
- ✓ "We add upto 5 cm leeway on the given width/depth for easy pull-in and pull-out."



# **Measurement (cm)**

- 1. Height
- 2. Back Width #1

3. Back Width #2

4. Depth #1

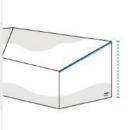
5. Front Width #1

6. Front Width #2

- 7. Front Height
- 8. Depth 2



Height of the Product



#### 2. Back Width #1:

Back Width #1 of the Product



Back Width #2 of the Product



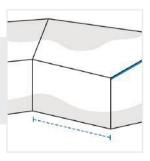


### 4. Depth #1:

Right side Depth from front to back of the Product

5. Front Width #1:

Front Width #1 of the Product





#### 6. Front Width #2:

Front Width #2 of the Product



# 7. Front Height:

Front Height of the Product





8. Depth 2:

Left side Depth from front to back of the Product