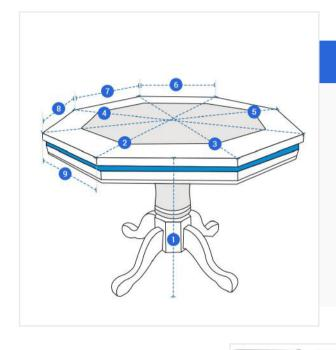


How to Measure Custom Poker Table Cover - Octagonal

Measurement Instruction

- Give exact measurement from edge to edge.
- ✓ We add 2.5 to 5 cm leeway on the given width/depth for easy pull-in and pull-out.
- The height dimensions will remain same as provided by you.



Measurement (cm)

- 1. Height
- 2. Diagonal Length #1

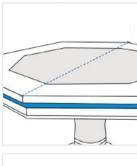
- 3. Diagonal Length #2
- 4. Diagonal Length #3
- 5. Diagonal Length #4
- 6. Side Length #1

- 7. Side Length #2
- 8. Side Length #3

- 9. Side Length #4

1. Height:

Height of the Custom Poker Table - Octagonal

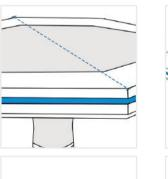


2. Diagonal Length #1:

Diagonal Length (Side #1)

3. Diagonal Length #2:

Diagonal Length (Side #2)



4. Diagonal Length #3:

Diagonal Length (Side #3)

5. Diagonal Length #4:

Diagonal Length (Side #4)



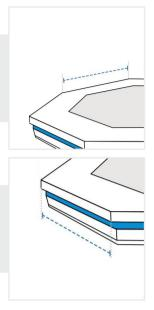
6. Side Length #1:

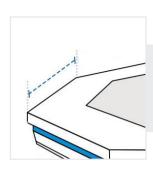
Side Length (Side #1)



7. Side Length #2:

Side Length (Side #2)





8. Side Length #3: Side Length (Side #3)

9. Side Length #4:

Side Length (Side #4)