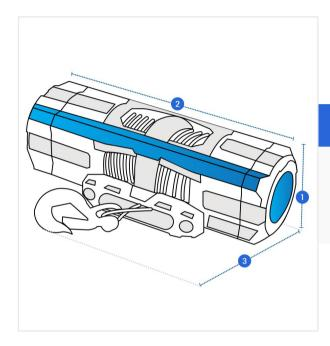


How to Measure Custom WARN Axon Winch Cover

Measurement Instruction

- Give exact measurement from edge to edge.
- ✓ We add 2.5 to 5 cm leeway on the given width/depth for easy pull-in and pull-out.
- ✓ The height dimensions will remain same as provided by you.



Measurement (cm)

1. Height

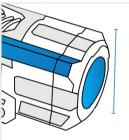
2. Width

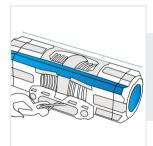
3. Depth



1. Height:

Height of the Custom WARN Axon Winch





2. Width:

Width of the Custom WARN Axon Winch

3. Depth:

Depth of the Custom WARN Axon Winch

