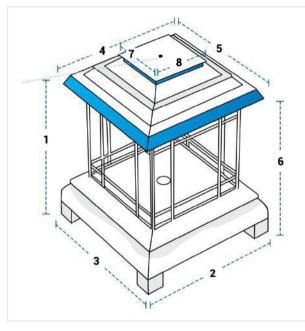


How to Measure Fire Column Covers - Design 10

Measurement Instruction

- Give exact measurement from edge to edge.
- ✓ The height dimensions will remain same as provided by you.
- ✓ "We add upto 5 cm leeway on the given width/depth for easy pull-in and pull-out."



Measurement (cm)

1. Total Height

3. Bottom

5. Depth #1

7. Top Depth

Depth

2. Bottom Width

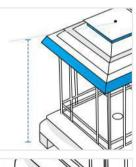
4. Width #1

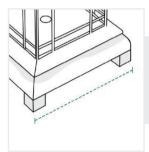
6. Height #1

8. Top Width

1. Total Height:

Total Height of the Fire Column



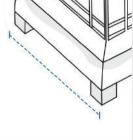


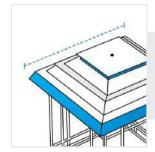
2. Bottom Width:

Bottom Width of the Fire Column



Bottom Depth of the Fire Column

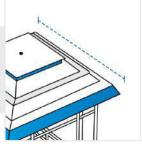


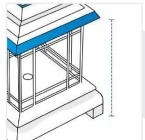


4. Width #1:

Width (Side #1) of the Fire Column







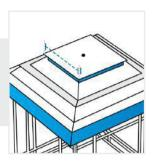
6. Height #1:

Height (Side #1) of the Fire Column



7. Top Depth:

Top Depth of the Fire Column





8. Top Width:

Top Width of the Fire Column