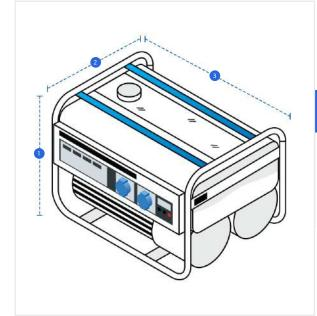


How to Measure Generator Covers

Measurement Instruction

- ✓ Give exact measurement from edge to edge.
- The height dimensions will remain same as provided by you.
- $\checkmark\,$ We add 2.5 to 5 cm leeway on the given width/depth for easy pull-in and pull-out.



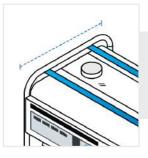
Measurement (cm)

1. Height	
3. Width	

2. Depth

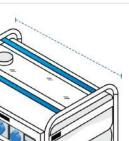
1. Height: Height of the Generator





2. Depth: Depth of the Geneartor

3. Width: Width of the Generator



We encourage you to upload the image of the article you need the cover for - this helps our team ensure covers are designed keeping your requirements in mind.