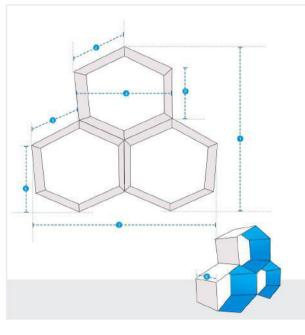


## **How to Measure Honeycomb Firewood Rack Cover**

#### **Measurement Instruction**

- ✓ Give exact measurement from edge to edge.
- ✓ The height dimensions will remain same as provided by you.
- ✓ "We add upto 5 cm leeway on the given width/depth for easy pull-in and pull-out."



### Measurement (cm)

1. Total Height

5. Left Hexagon

Slant Length 2

7. Total Width

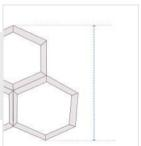
Height

- 3. Top Hexagonal
- 2. Top Hexagonal Slant Length 1
- 4. Width of Top
- Hexagon
- 6. Left Hexagon Height
- 8. Depth



#### 1. Total Height:

Total Height of the Honeycomb Firewood Rack



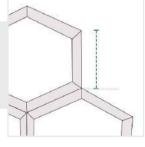


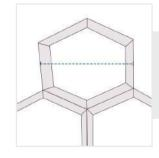
#### 2. Top Hexagonal Slant Length 1:

Top Hexagonal Slant Length 1of the Honeycomb Firewood Rack

#### 3. Top Hexagonal Height:

Top Hexagonal Height of the Honeycomb Firewood Rack

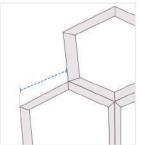


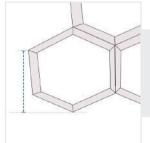


#### 4. Width of Top Hexagon:

Width of Top Hexagon of the Honeycomb Firewood Rack Cover





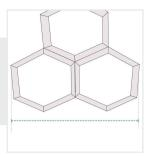


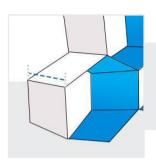
#### 6. Left Hexagon Height:

Left Hexagon Height of the Honeycomb Firewood Rack Cover



# **7. Distance From Tyre To Handle :** Distance From Tyre To Handle of the Honeycomb Firewood Rack





**8. Depth:**Depth of the
Honeycomb Firewood Rack