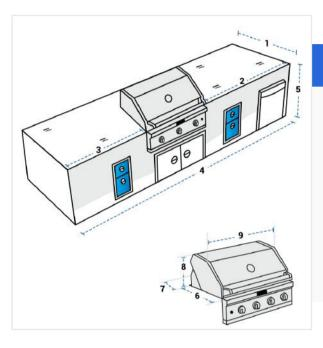


How to Measure Outdoor Island Kitchen Covers

Measurement Instruction

- Give exact measurement from edge to edge.
- ✓ The height dimensions will remain same as provided by you.
- ✓ We add 2.5 to 5 cm leeway on the given width/depth for easy pull-in and pull-out.



Measurement (cm)

- 1. Total Depth
- 3. Front Left Side Width
- 5. Counter Height
- 7. From Counter Edge to Grill Edge
- 9. Width of the Grill

- 2. Front Right Side Width
- 4. Total Width
- 6. Depth of the Grill Hood Incl Handle & Burner Knobs
- 8. Height of the Grill

د	

1. Total Depth:

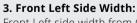
Total Depth of the Cover



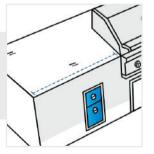


2. Front Right Side Width:

Front Right side width from Grill Hood to Right side



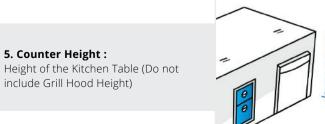
Front Left side width from Grill Hood to Left side





4. Total Width:

Total Width of Kitchen





6. Depth of the Grill Hood Incl Handle & Burner Knobs:

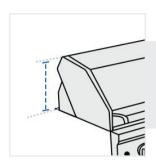
Depth of the Grill Hood Including Handle & Burner Knobs



7. From Counter Edge to Grill Edge:

From Counter Edge to Grill Edge





8. Height of the Grill: Height of the Grill

9. Width of the Grill:

Width of the Grill

