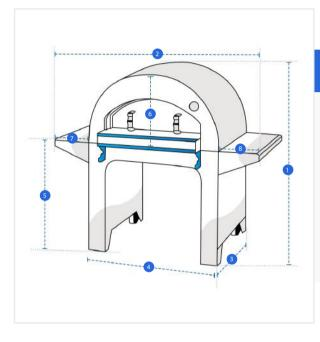


How to Measure Outdoor Pizza Oven Covers

Measurement Instruction

- ✓ Give exact measurement from edge to edge.
- ✓ The height dimensions will remain same as provided by you.
- ✓ We add 2.5 to 5 cm leeway on the given width/depth for easy pull-in and pull-out.



Measurement (cm)

- 1. Height
- 2. Width

- 3. Depth
- 4. Width #2

5. Height From **Ground To Shelf**

7. Left-Arm Width

- 6. Height From Shelf To Top
 - 8. Right-Arm
 - Width



Height of the Outdoor Pizza Oven



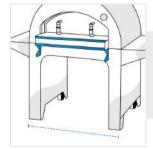


2. Width: Width (#1)



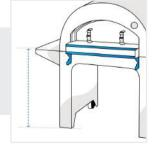
Depth of the Outdoor Pizza Oven





4. Width #2: Width (Side #2)

5. Height From Ground To Shelf: Height From Ground To Shelf



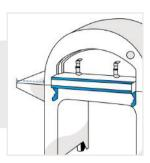


6. Height From Shelf To Top: Height From Shelf To Top



7. Left-Arm Width:

Left Arm Width





8. Right-Arm Width:

Right Arm Width