

✓ We add 2.5 to 5 cm leeway on the given width/depth for easy pull-in and pull-out.

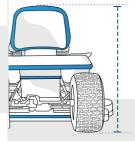
How to Measure Tractor Covers

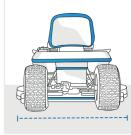
Measurement Instruction

Covers & all

- Give exact measurement from edge to edge.
- The height dimensions will remain same as provided by you.
- Measurement (cm) 2. Back Width 1. Back Height Including Side 10 Parts 3. Total Depth 4. Height#1 without Bumper Guard 5. Depth From 6. Depth From Steering To Seat Bonnet To Seat 8. Depth From 7. Height From **Bumper Guard** Ground To Bonnet To Bonnet 9. Height From 10. Bonnet Ground To Bumper Width Guard

1. Back Height: Back Height of the Tractor



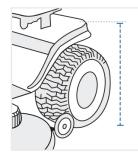


2. Back Width Including Side Parts: Back Width Including Side Parts of the Tractor

3. Total Depth without Bumper Guard: Total Depth of the Tractor

5. Depth From Steering To Seat: Depth From Steering To Seat of the Tractor

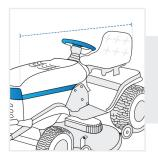




4. Height#1: Height (Side #1)

6. Depth From Bonnet To Seat: Depth From Bonnet To Seat of the Tractor

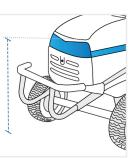








7. Height From Ground To Bonnet: Height From Ground To Bonnet of the Tractor





8. Depth From Bumper Guard To Bonnet:

Depth From Bumper Guard To Bonnet of the Tractor

9. Height From Ground To Bumper Guard: Height From Ground To Bumper Guard of the Tractor





10. Bonnet Width: Bonnet Width of the Tractor

We encourage you to upload the image of the article you need the cover for - this helps our team ensure covers are designed keeping your requirements in mind.